



Site Planning Guide

GEHC Revoulution EVO

CT23 - Mobile CT Trailer



01 Introduction

02 Mobile unit specifications

Dimension and weight
Radiation Protection
Access to the mobile unit

03 Environmental requirements

Physical requirements

Electricity

Water

Connectivity

O4 Before delivery
Preparations of access route
Vehicle access requirements

05 Mobile unit layouts
Layouts
OR code to 3D tour of unit



01 Introduction

This Site Planning Guide provides information to potential customers on the preparations they would need to make so that this Mobile CT Rental Solution can be successfully delivered, sited, and put into clinical operation.

The customer site must be prepared in accordance with the details given in this guide so that that mobile unit & the installed medical equipment will function properly. This guide exclusively describes the Mobile Unit and its siting, environmental & electrical requirements, and is meant to give outline details. Further detailed specifications, & site requirements are available upon request.

Please refer to the System Spec Sheet for specifications of the installed GEHC CT Scanner and associated equipment, and for further detail on the features of the Mobile.

02 Mobile Unit Specifications

2.1 Dimension and weight



2.2 Radiation Protection

Lead Shielding has been installed into the mobile to meet the required Radiation Protection Standards. Despite this, a very low level of radiation can exist outside of the mobile unit. The trailer should be placed in an area that keeps the exposure minimal to outdoor personnel, and the environment.





2.3 Access to the mobile unit

The mobile CT has 3 points of access available; **Patient Access** – steps & rear door to access changing area, **Patient Lift Access** – Hydraulic remote controlled lift for immobile patients, **Staff Access** – accessed via steps to the side of the mobile.

AGITO Medical A/S, Bejlerholm 3B, 9400 Nørresundby, Denmark | Tel: +45 9635 0170 rental@agitomedical.com | www.agitomedical.com

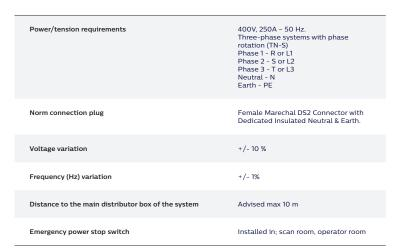


03 Environmental Requirements

3.1 Physical requirements

- · Area to be provided: 16m x 6m
- A clearance of at least 2m is required all around the unit so that the unit can be maintained and allow enough space for the Air-conditioning to function correctly. This clearance allowance should always be respected and is included in the area requirement. Exceptions to the above requirements are possible but can only be approved by an AGITO representative on site survey.
- Siting of the mobile must be made on a solid surface that is level, with a maximum 1% gradient (0.6 deg), with a loading capacity of 27,000 Kg (26.5 tons). Site access must also be able to carry the weight of the mobile & head unit. Unit levelling via the inbuilt Hydraulic levelling system is possible.
- When the mobile is deployed, each of the 4 hydraulic legs should be supported by a concrete pad of at least 1m³ with a load capacity of at least 8500kg.

3.2 Electricity





Norm connection plug

Please note: A stable electric power supply meeting above specifications must be provided by the customer for the whole rental.

3.3 Water

The unit is equipped with a sink, which can provide hot & cold water if connected to a clean, cold-water supply. A wastewater outlet would need to be connected for this facility to be utilized.

3.4 Connectivity

The units External Connection Box houses;

 QTY 4 RJ45 ethernet (CAT 6) connection points. Alongside VISBION CUBE, this allows secure, easy integration to the customers HIS/RIS & PACS systems and allows secure remote support from OEM Service providers.



04 Before Delivery

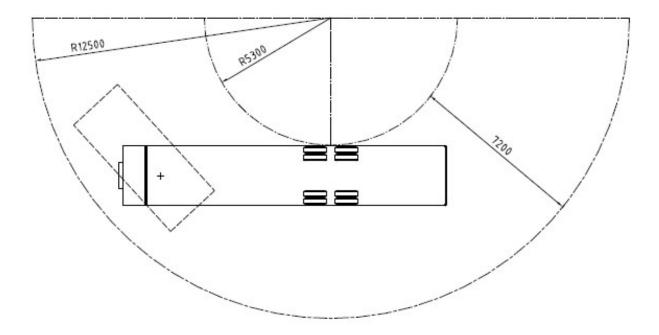
4.1 Preparations of access route

- An AGITO project manager will be made available for a site survey & consultation prior to rental
 and unit delivery. They will advise customer on the best possible siting & placement of the unit
 and access requirements etc.
- The route to the installation location has to be trafficable for the tractor and vehicle access requirements seen below.
- If additional site visit is requested by the customer, AGITO Medical reserves the right to invoice this expense separately.
- All obstacles, parked cars, low branches or other potential non-conformities to a failure-free access, are to be removed prior to delivery.

Please note: The client is responsible for all necessary preparations of the installation location, the access route, as well as the provision of the required connections.

4.2 Vehicle access requirements

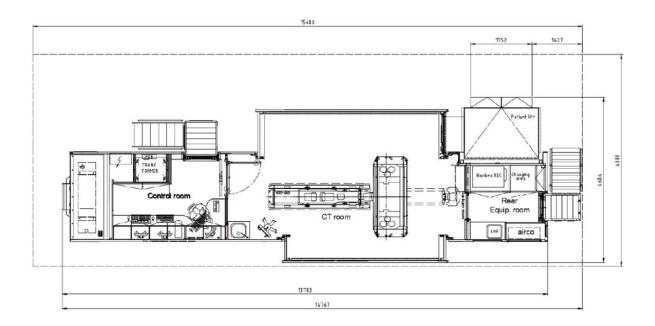
The access way must have a minimum width of 7,2 m. The radius of the turning circle should have an outer radius of 12,5 m. and an inner radius of 5,3 m.





05 Mobile Unit Layouts

5.1 Mobile unit layouts



5.2 3D tour of unit

Do you want to see how it looks inside the Relocatable CT unit?

Take a 3D tour by scanning the QR code below..



